IP PHONE 480/480G QUICK REFERENCE

Powering connections

PHONE OPERATION

Place Calls

Use the speakerphone or a headset



Use the Directory

Make a conference call

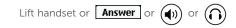


Make a call from History




Answer Calls

Answer a call



Send a call to voicemail



Divert an incoming call

Transfer Transfer

Adjust volume of handset, headset, or speakerphone when off hook; adjust ringer volume when on hook

Use the Intercom (through Directory)

(+ to select

Answer call waiting (incoming call)

Pick up a call for another extension

Press green blinking call appearance button or **Answer**

Pickup + Ext.

Interact with Calls

Mute a call



Place a call on hold

or press call appearance button Hold

Take a call off hold

or press orange blinking call appearance button Hold

Transfer a call

+ Ext. + Transfer or Consult Transfer

Merge calls into a conference call

Merge

Park a call on another extension

Park + Ext.

Unpark a call

Unpark + Fxt

VOICEMAIL

Check visual voicemail Voicemail + Password + **OK**

Log in to voicemail main menu

Call VM + Password + # Voicemail

Log in from another extension

Call VM # + Ext.+ Password + # Voicemail

EXTENSION ASSIGNMENT

Using Phone Interface

Assign ext. to Available or + Ext. + Password + **OK** Assign Anonymous phone

Unassign extension Options +Password+ OK -+ Unassign + Unassign

Assign your ext. to an assigned phone

Options Assign + Ext.+Password + **OK**

Using Voicemail System

Change ext. assignment Call VM # +Ext.+Password+ # + 7 3 1 Voicemail

Unassign extension Call VM # +Ext.+Password+ # + 7 3 2 Voicemail

CUSTOMIZE YOUR PHONE

4Ô►, (O) Select a ringtone Options +Password+ OK + Ringtone Edit ОК

Change availability √Ō► State to select + **OK** state

Change avail. state and call forwarding

Options +Password+ OK

Edit Edit + Availability + OK

Change automatic off-hook setting

Options + Password+ OK

40

₹0 • Edit + OK + Auto off-hook

Change time zone

Options +Password+ OK

٠Ô١ + Time zone

Edit 4 () I OK

OK

Loa in or out of workgroup

Options +Password+ OK

٩Ō١ Edit + Agent state

TROUBLESHOOTING

View phone information



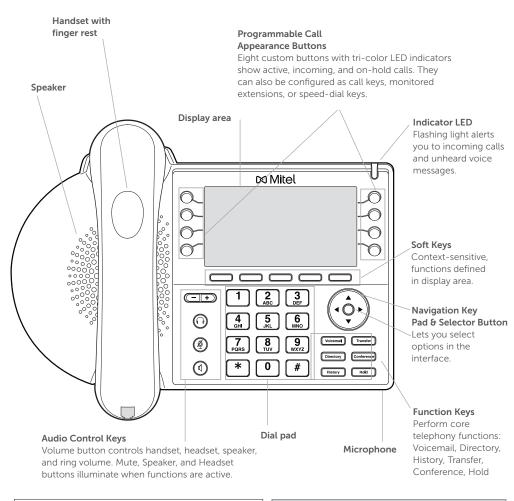
Reboot your phone



Note: For details about using the phone, see the IP Phone 480/480g User Guide.

IP PHONE 480/480G QUICK REFERENCE





Note: You can connect supported headsets to the IP Phone 480/480g via the headset lack on the back of the phone.

GUIDE TO LEDS

Your 480/480g IP phone provides color cues to help you determine call appearance status:

- Steady Green: Phone is in use (dialing or off hook)
- Blinking Green: Incoming call
- Blinking Orange: On hold or call parked
- Osteady Orange: Extension's availability state set to Do Not Disturb
- Steady Red: Monitored extension is in use by other party (applies to BCA and Extension Monitor)

Presence Icons

In Directory and History (details view), the following icons indicate a person's current phone status:



Available



Custom availability state



On hold or has a call parked



Do not disturb



On a Call

GUIDE TO STATUS ICONS

Main Display



Unheard Voice Messages



Missed Calls



Logged in to Workgroup



Logged in to Workgroup, in Wrap-Up



Logged out of Workgroup



Available



In a Meeting or Do not Disturb



Out of Office



Vacation



Custom

Call Appearance



Idle. On Hook



Off Hook, Dialing



Inactive / Do Not Disturb



Incoming Call



Connected Call



Connected Conference Call



On Hold Locally



On Hold Remotely



Speed Dial Extension



Speed Dial Extension with DND



Call is being recorded



Whisper mute is active

Monitored Extension



Monitored extension



Monitored extension, DND



Unheard Messages



Unheard Messages and DND



Connected call and incoming call



On a Call



On a Conference Call



Monitored extension in a connected call and call answered locally



Monitored extension on hold and call answered locally



Monitored extension in a connected call with a call on hold

Visual Voicemail

Urgent



Message with return receipt











Private broadcast message with return receipt requested



Private message with return receipt requested